

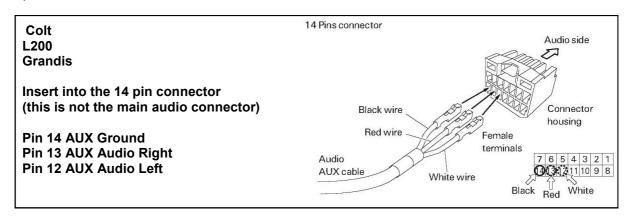
24-228 Mitsubishi AUX AUDIO Cable

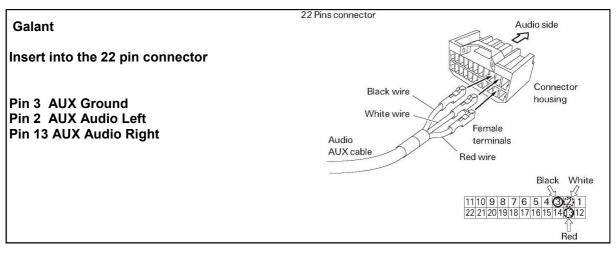
This cable is designed to inserted to the original audio connector behind the car radio head-unit.

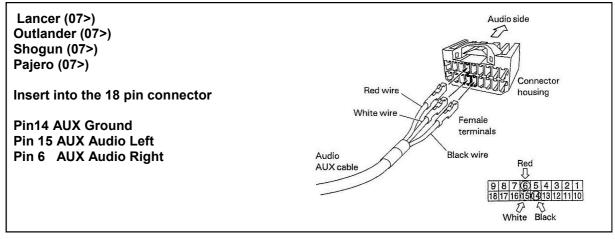
Press CD Button of vehicle Audio for more than 2 seconds to enable the AUX mode

The original connector will need to be removed from the radio in order to fully insert the terminals.

If wires are already in the positions they will need to be removed. They are wires that are prewired for rear seat entertainment.







Please note, some leads may have a yellow wire instead of a black wire. Insert the yellow wire where the black wire goes.